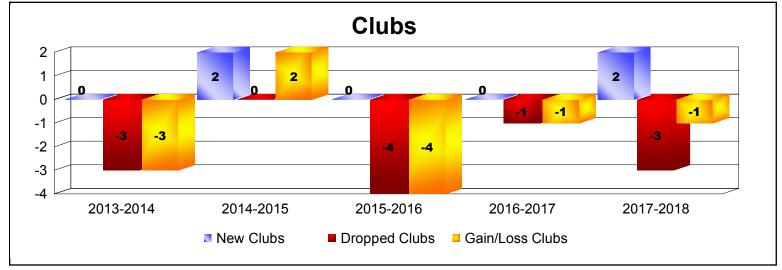
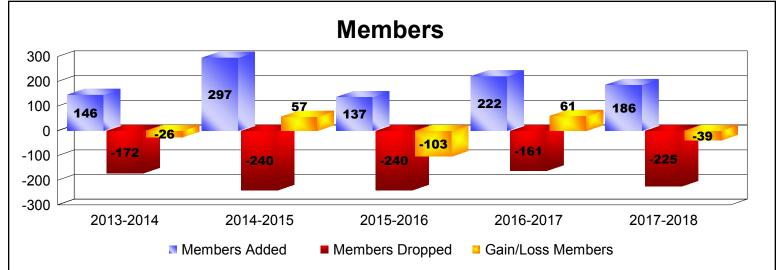
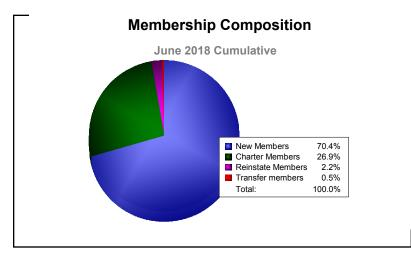
District LC 4

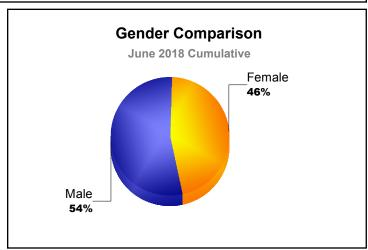
As of June 2018 Cumulative

Year	New Clubs	Dropped Clubs	Gain/ Loss Clubs	New Members	Charter Members	Reinstate Members	Transfer Members	Total Member Added	Total Members Dropped	Gain/ Loss Members
2013-2014	0	-3	-3	133	2	7	4	146	-172	-26
2014-2015	2	0	2	227	48	19	3	297	-240	57
2015-2016	0	-4	-4	127	4	4	2	137	-240	-103
2016-2017	0	-1	-1	218	1	2	1	222	-161	61
2017-2018	2	-3	-1	131	50	4	1	186	-225	-39
Average	1	-2	-1	167	21	7	2	198	-208	-10









MBR0065 Page 1 of 1 8/27/2018 9:21:53AM